Frame

ET-PFD310

Description

This frame is designed especially for use on the Panasonic's applicable projector. The frame can also be used for a dual stack configuration in which two projectors are used together.

Specifications Dimensions (W \times H \times D): 596 × 322.5 × 656 mm

(23-15/32 × 12-11/16 × 25-13/16 inches)

Approximately 8.7 kg (19.2 lbs) Weight*:

PT-DZ13K/DS12K/DW11K/DZ10K/DZ8700/DS8500/ Applicable projector:

DW8300/DZ110X/DS100X/DW90X

* Average value. May differ depending on the actual unit.

Parts	Frame (already assembled)	Washers (M10)16
	Washer-fitted hexagonal bolts (M6 x 16) 5	Hexagonal nuts (M6)8
	Spring washers (M10)	Adjustment nuts (M10)4

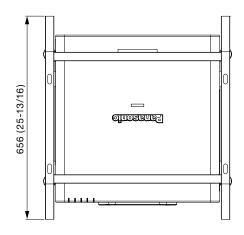
Caution:

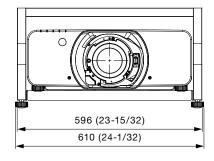
- Mounting should be done by a qualified technician.
- Make sure that the mounting (ceiling) area has sufficient strength.
- Read the enclosed mounting instructions thoroughly before starting.

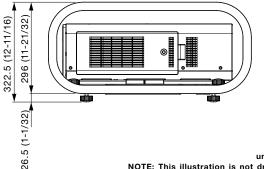
- Do not use an electric screwdriver or impact driver to tighten screws. Use a torque driver or hexagon torque wrench and tighten screws to the torque specified in the instructions.
- When the product is no longer going to be used, have it disposed of quickly by a professional disposal service.

Dimensions

Illustration shows the frame attached to a projector.







unit : mm (inch) NOTE: This illustration is not drawn to scale.

Weights and dimensions shown are approximate. Specifications subject to change without notice.