## Interface Board for HDMI 2 input

## ET-MDNHM10

## Description

This is an input board for mounting to the PT-RQ13K 3-chip DLP™ projector, and it allows input of two HDMI signal systems.

- \* This unit does not operate as a stand-alone unit. Use it by mounting to the PT-RQ13K 3-chip DLP™ projector (sold separately).
- \* It is recommended that installation and removal of the interface board for the main projector unit should be carried out by a qualified technician. Please contact the place of purchase.

**Specifications** (Specifications and appearance are subject to change for improvement without notice.)

Compatible slot: SLOT NX specifications

Terminals: HDMI 19-pin ×2

[Digital signal] HDCP 2.2 compatible, Deep color compliant, for single link only

Compatible frequencies: • Resolution

Movie signal resolution : 480i\*1/576i\*1~ 4,096 x 2,160

Still picture signal resolution : 640 x 400~2,560 x 1,600( non-interlace )

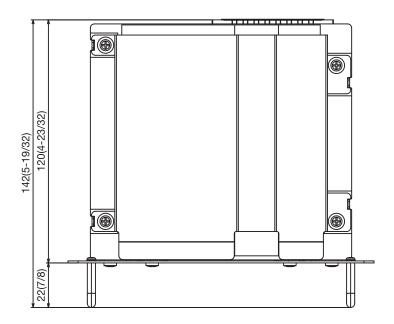
• Dot clock frequency: 25 MHz~594 MHz

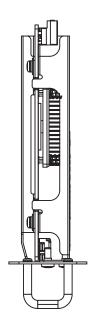
Dimensions (W  $\times$  H  $\times$  D): 151  $\times$  38.5  $\times$  142 mm (5-15/16"  $\times$  1-17/32"  $\times$  5-19/32")

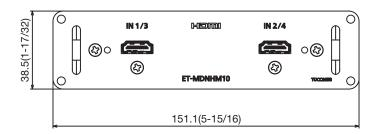
Weight : Approx.  $350 \text{ g}^{*2} \text{ (} 12.3 \text{ oz}^{*2} \text{ )}$ Applicable projector : PT-RQ13K (As of November 2015)

- \*1 Pixel-Repetition signal (dot clock frequency 27.0 MHz) only.
- \*2 Average value. May differ depending on models.

## **Dimensions**







unit : mm (inch)

NOTE: This illustration is not drawn to scale.